

Lindfield Football Club

MiniRoos U6-U11

Managers & Coaches Briefing 2024

CLASSIFICATION: PUBLIC

MiniRoos Coaches & Managers Briefing 2024

Thanks to our major sponsor



& our other partners ...







Agenda:

Health & Safety Guidelines

General

Manager's Duties

Match Day Coaching

Key Dates

Health & Safety



LFC Health and Safety Guidelines

All Managers and Coaches should familiarise themselves with the <u>LFC Health and Safety Guidelines</u> (found under Club on the LFC website)

All teams, regardless of age and skill level, must adhere to the LFC Health and Safety Guidelines – failure to do so may see NSFA withdraw approval for our teams to train and/or play

- All players MUST wear shinpads and football boots.
- Injury procedure & Insurance found on website under Player / <u>Player</u>
 Wellbeing
- Concussion please watch this <u>special presentation</u> from Vicki Evans, a well known neuroscience speaker
- Hot Weather & Lightning <u>Policies</u>
- Covid19 no official guidelines in place affecting football.
 LFC suggest packing a Kit Bag for your child including:
 - Hand Sanitiser
 - Individual Drink Bottle
 - Own snacks limit shared refreshments eg halftime oranges although individually wrapped sweets for end of match might be suitable. Team needs to agree approach.

General



Background

- The competition is administered by the Northern Suburbs Football Association (NSFA)
- There are 30 Clubs in NSFA, spanning Brooklyn to North Sydney
- Lindfield Football Club is one of the largest club in NSFA and NSW with circa 2000 members

LFC Structure

- LFC is a community club that offers social football as well as a development pathway
- It is run by a volunteer committee
- Managers → Age Coordinators → Vice President
 Volunteers → LFC Committee
- Slide attached

Terminology

NSFA uses

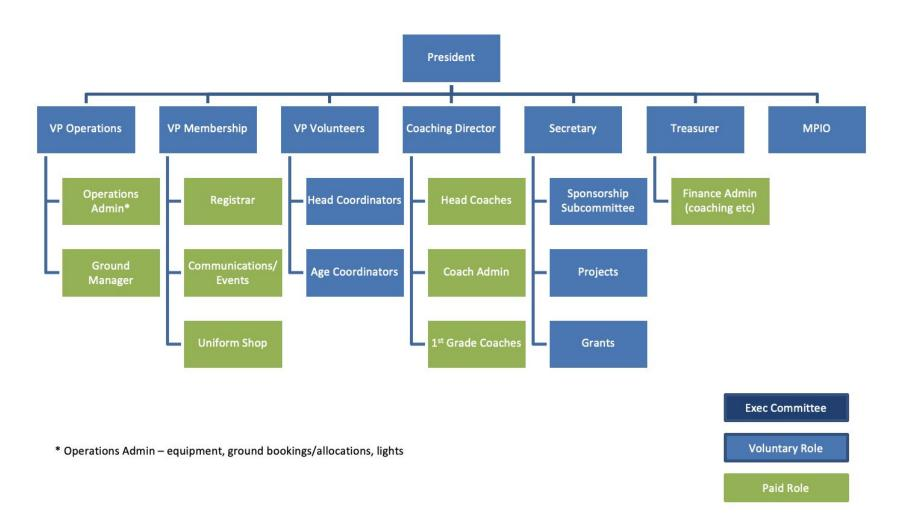
- **U = Mixed Boys & Girls** Saturday competition
- **G = Girls Only** Sunday competition

All references in this presentation to U6-U11 refer to both Mixed and Girls MiniRoos players unless otherwise specified.



LFC Operating Structure





MiniRoos



What is MiniRoos?

- All boys and girls aged U6 U11 taking part in small sided games with modified field sizes and numbers of players
- MiniRoos the emphasis is on **playing for enjoyment.** There is *no competition. There are* no ladders or scores published.
- Progression through the age groups, increasing field size and player numbers, preparing them for full size field 11v11 football (U13)
- There are General Rules and age group specific rules for U6 & U7,
 U8 & U9, and for U10 & U11.
- Download the Rules and Guidelines from the <u>MiniRoos Parents</u>
 <u>page</u> and keep a copy of these in the kit bag or managers folder.
 They include playing formats and rules for Game Leaders (referees)

Important Downloads General Playing Coaches Manual Formats and Rules **MiniRoos U6-U7 Game Day Rules Coach TIPS** U8-U9 Code of Rules Conduct U10-U11 **Fixtures** Rules

Fixtures

Site for match fixtures and ground locations: https://nsfa.dribl.com/

- Results are used to review divisions every 5 weeks
- Regrading happens throughout the season to ensure teams are playing others of similar ability
- Quick Links can be found on LFC website Homepage, MiniRoos page and Managers & Coaches drop down menu

Parent Roles: Detailed information Miniroos Team Roles



Game Leader (referee)

- Role is to facilitate the game on the weekend, ensuring all players stay true to the rules of the game and everyone is included and enjoying themselves

Team Manager

- Role is to ensure everyone on the team knows when and where training and the game is taking place
- This year we will need one registered parent at each game. This may require two to three Assistant Managers to also be registered.
- Game Day Duties

Game Day 'Coach'

- Role is to get the players warmed up and organised. Also to rotate players to ensure everyone gets a turn in all positions over the weeks, and equal time on the pitch.
- The aim is to develop the skills and confidence of all players. Here are some <u>simple tips</u> and a great guide of how to provide the best help to the kids on game day from Luke Harris, our Head of Coach Development

Training and Match Day Courses

- Lindfield FC run Age Group Super Skills Sessions as a training option for teams
- Aldi MiniRoos Certificate courses run during pre-season
- Game Day Leaders Workshop also run pre-season by LFC. Useful to have a few parents from each team attend.



Manager's Duties

What is the role of a Team Manager?



Your role as Team Manager is to **ensure the successful management of the team and welfare of the players** in your care, making sure that all off field matters are dealt with efficiently and timely to ensure an enjoyable season for all involved.

A detailed explanation can be found at the bottom of the MiniRoos Parents Page: Manager Role and Responsibilities

You are also there to provide **support to the coach** when it might be needed (eg. monitoring parent, spectator and player behaviour and liaising with them where need be).

Managers are LFC representatives, so the club relies upon you to follow the <u>Code of Conduct</u> and <u>assist</u> members with understanding LFC policy and perspective.

Responsibilities

- Liaise with all team members, parents, coaches and officials to ensure all are informed of training, competition and club functions.
- Advise the Age Coordinator if your team needs to forfeit a game.
- Attend to administration matters as requested by the Age Coordinator/Age Director.
- Liaise with the players, coaches and act as a liaison officer between the club and the team.
- Coordinate pick up and return of equipment as appropriate at the start / end of the season.
- Confirm player availability and work with other managers & the Age Coordinator to recruit temporary players from other teams as required when the team may be short.
- Coordinate any social events for the team and parents, including participation in club sponsored events

Manager's Duties — Pre-season



Coaching & Training

- Team Managers should request <u>SuperSkills</u>
 Training via Team Grader for their team.
 - Players then individually sign in and pay
- Social teams with their own coach can request a <u>Training Ground</u>. Normal time is 4pm-5pm.
 Grounds are limited and not guaranteed
- SAP and Development teams will have coaches and grounds allocated by the Club.

Kitbag - collect tonight

- Kitbags must be signed out and returned at the end of the season on the specified collection day.
- Please return kitbags in the condition you received them :-)
- Managers must bring their kitbag to gameday it is not needed for SuperSkills training
- G6/G7 will not have kitbags unless requested.



Player Shirts

- MiniRoos do not require Shirt numbers but if they do have them, it's no problem.
- Shirts sized 12C (2XS) up, do have numbers in preparation for entering U12 competition ages.
- SAP/JDL teams: No longer require shirt numbers, unless attending Kanga.
- Shirt numbers must be unique to each player no duplicates within team.
- If two players have same number, last player to team has to change.

Manager's Duties — Player Shortages



Player Shortages

- Development teams may borrow players from any team (except SAP teams)
- Social teams borrow only from other non-development, social teams
- Only players from the same age group or a lower age group (no more than two years younger)
- Age coordinators can give you other managers details to request players.

Forfeits

- Only forfeit as a last resort
- Forfeits require 48 hours notice or a club fine will be issued which we will pass on to team
- Forfeit procedure details are on the website
- Inform LFC admin ASAP if forfeit is required

On Game Day

- Introduce yourself to opposing manager,
- Agree results at the end of the match.
- Record/submit the game results by Sunday night at latest



Manager's Resources



MiniRoos Manager's Handbook

+ Manager's Requirements + Manager Duties + Kitbags + Uniforms + Special Requirements + Training: SuperSkills or Own Team Coach? + Fixtures: Where is my team playing? + Wet Weather: Will the game be on if it is raining? + Borrowing Players: How to Handle Player Shortages & Forfeits + General Rules + MiniRoos Playing Formats, Field Layouts and Rules + Information for Parents + Can our team enter Kanga Cup?

The <u>LFC Website</u> is full of information, Quick Links and Resources to help you understand and carry out your role.

However, if ever any questions please always feel free to ask your Age Coordinator for guidance.

Quick Links

Managers Login SuperSkills Sign Up

Code of Conduct

Fixtures

TIPS for All Parents How to Support your Child

Manager's Duties – DRIBL



DRIBL: Player and Team Management System


- Dribl is the system NSFA use for Player, Fixture and Team Management.
- It was first deployed in 2022, so while there are still some nuances, its pretty good once you get used to it.

Dribl is an App.

- Download the Dribl App available for all smart devices.
- Can also be accessed online website shortcut is Manager Login. But built as an interactive App for on the go.

Self Activation is required.

- You must be registered as a Manager in Play Football.
- Then, your Age Coordinator needs to map (attach) you to your team as a Manager.
- You then need to Self Activate your login.



Download the Dribl app on the Apple App Store or the Google Play Store

- Apple App Store: https://apps.apple.com/au/app/dribl/id1555038633
- Google Play Store: https://play.google.com/store/apps/details?id=com.dribl.app

CLASSIFICATION: PUBLIC

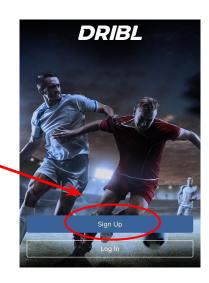
DRIBL – Create your Account



- Open the Dribl App
- You will be taken to this Sign Up screen

ONE VERY IMPORTANT TIP: active users (parents, players, coaches, managers) **MUST SIGN UP** using the **SAME Email** address they used to **register in Play Football.**

Most setup\login issues are caused by multiple email addresses for same person





We are the home of Football for over 2000 members. Our <u>history</u> is long and strong [Established in 1957 we are a foundation club of the Northern Suburbs Football Association (NSFA) and are one of the largest, most progressive amateu Football Clubs in NSW.

At Lindfield, there is a place for you! We have male and female teams for every ability and every age group. Our program starts from preschool through to

Project 2023









To get started it is preferable to use the App - the following instructions are all for the App, *however* you can also access via the Dribl website/desktop.

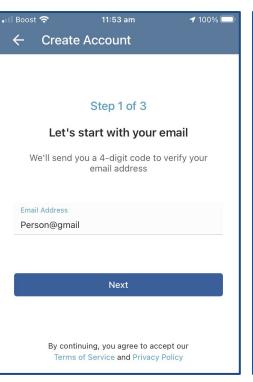
LOGIN from the **Home page** of the LFC website, click the Managers Login tab or use the DRIBL Login from the **LINKS tab**

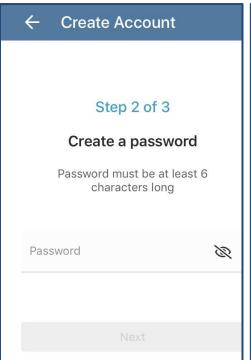
DRIBL: Account Activation

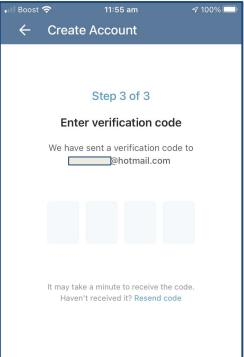


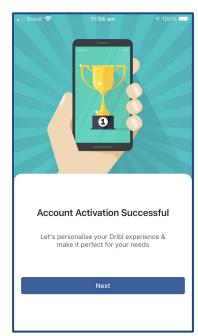
4 Simple Steps:

- 1. Enter your Play Football account email address
- 2. Create a Password min 6 characters
- 3. Enter 4 digit Verification Code sent to email
- 4. Upon sign in, select 'Allow' notifications to receive updates for fixture changes (eg wet weather)







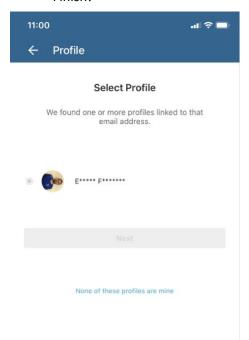


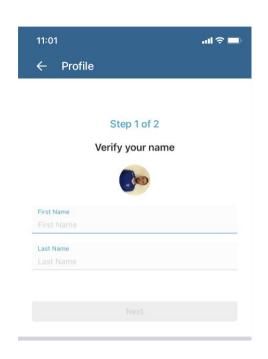
DRIBL: Account Activation

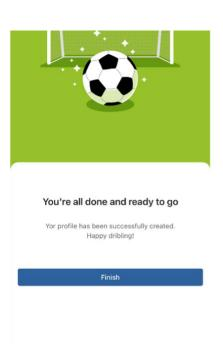


Personalising your Dribl experience

- Select 'Profile'. There might be more than 1 profile if there is more than 1 member linked to your email address.
- Verify your name
- Verify DOB
- Finish!





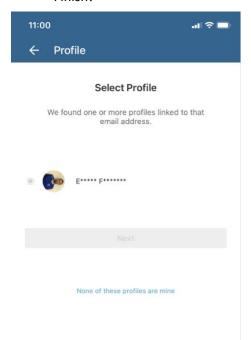


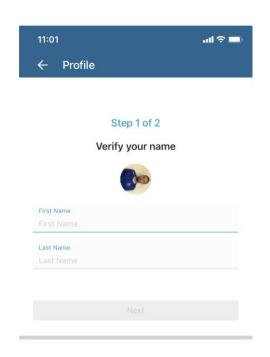
DRIBL: Account Activation

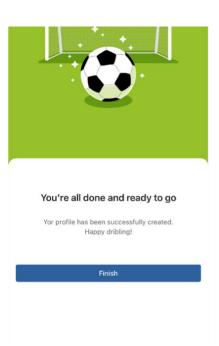


Personalising your Dribl experience

- Select 'Profile'. There might be more than 1 profile if there is more than 1 member linked to your email address.
- Verify your name
- Verify DOB
- Finish!







DRIBL: Homescreen





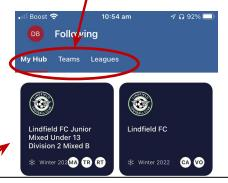
Click on the match to start the matchsheet process

You can **Follow** (Star symbol) your teams including eg A League. They will show under **Favourites**.



To get here use the calendar

Click on the **Teams** to find additional upcoming matches and to add '+' your teams you wish to follow.



Following Other Teams

- 1. Select 'Northern Suburbs Football, Assoc'
- 2. Select Lindfield FC
- **3.** Select team (Tip use the search \nearrow)
- 4. Followed teams will now appear in

Following

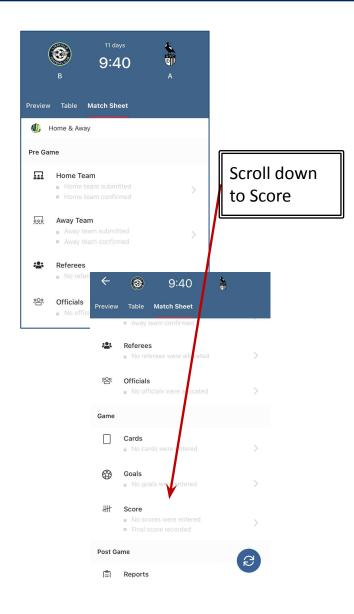
5. To unfollow, click on the team, unmark the star.

My Hub just has teams you are attached to.



DRIBL: Scoring & Help Desk





Recording Scores video

- Log in to Dribl
- Navigate to the match you wish to administer eg April 2nd using the calendar, or, use the Following/Teams to find the match.
- Go to the game Match sheet and scroll down to choose Score option from the Game section
- Enter full time score (no need for halftime)
- Submit
- Best to do on the day but if not, please ensure done by SUNDAY night at the latest

DRIBL HELP DESK

To check system status on match day if connectivity problems, plus links to various help guides

Let us help you right now!

Submit a request

EMAIL SUPPORT

Email the support desk if you have eg trouble logging in, merging accounts if you signed up twice etc

Manager's Duties — Wet Weather





- Ground closures are published on the <u>NSFA website</u>
- LFC Wet Weather information and policies can be found via the green strip at top of website pages: https://lindfieldfc.com.au/weather-policies
- Ground status is usually updated by 3pm weekdays and by 5pm on Friday for the weekend, but often updated during the weekend when it is wet.
- Don't assume that if your ground is closed that your game is cancelled the match location may be changed – check your <u>fixture details</u> in Dribl before leaving home

Uniforms and Special Requirements



Uniforms

- Teams are required to wear the new LFC McGrath Blue Shirt and Lindfield Shorts and Socks
- Shinpads & boots are mandatory
- Purchase via our <u>online store</u> and pickup from Uniform Shop, downstairs in the clubhouse entrance via carpark.
- Shop OPEN hours are on website usually open Friday evenings during most of the season.
- White shirts (SAP & Dev Teams) or bibs (in kitbag for social teams) may also be needed when the opposition is playing in a similar dark blue or there are 2 LFC teams in the same division. Tip: If there is a kit clash Typically LFC vs LFC One team can turn the shirts inside out.

- Supporter gear is also available: beanies, caps (can't be worn during game except goalies), puffer jackets,

tracksuits, hoodies, raincoats, scarves, hair scrunchies

Special Requirements

- Spectacles must be 'safety glass'
- Hearing Aides OK
- Asthma 'Puffers' to be kept at sideline
- No Jewellery including fitbits
- No plaster casts
- No hard rim caps for keepers



Manager's Duties – Getting Help!





- Your Age Coordinator anything (to do with football)
- <u>LFC Website</u> just about everything you need to know about being a manager, Quick Links, club events.
 Keep an eye on the Noticeboard on the Home Page and on our socials for the latest news
- MiniRoos Parent's Page this is a must read and encourage your fellow team member parents to as well!
- **NSFA Website** wet weather, the draw, regulations & forms
- **Apps for Managers** there are some good apps to help with communicating with the team and checking player availability (eg. Insta Team, TeamApp, Teamer, TeamStuff)
- WhatsApp Team and manager groups are critical

Manager's Duties — End of Season





- Return Kitbag on the date requested please!!
- End of Year celebration September 8th tbc a great way to end the season with inflatables, BBQ, player medal presentations, ice cream truck
- **Other awards/trophies** teams wishing to order additional trophies will be able to. They are optional and paid for by teams.
- **Assist on player reports** These are all online and we encourage player reports from all teams as it assists with grading the following year



Match Day

Rules to Review / Interchange



Rules to review

- Goalkeepers kicks, throws and required distances (see MiniRoos age specific rules).
- Throw ins
- Offside (not penalized but discouraged by ref and coach)

Interchange

- Each team will have sufficient substitutes to interchange during the match. The game need not stop to make these substitutions.
- The player to be substituted must have left the field of play before the new player can enter.

Rules

- No adults allowed on field (except game day leader ref)
- No one allowed to stand directly behind goals
- Game Day Leader (Ref) has the final decision in all matters

Code of Conduct

- Maintain LFC Code of Conduct for players, parents, spectators and coaches

Coach's Duties





Game Day

- Game Day Leader organise and warm up players
- No Churchillian Speeches !!
- Fun and Encouragement
- Know the rules, game duration, ball size etc.
- Interchange fair rotation of subs (through the season to achieve equal game time)
- Role Model Respect
- If you have a Club Coach during the week work with the coach to re-inforce training focus areas on game day

Language to Avoid!



- "Kick it, Just get rid of it. Boot it. Big kick. Hit it long!" It is not thought-provoking language. It doesn't
 encourage passing or dribbling or being creative.
- "Man on! Mark up. Everyone on a player". Don't worry about defending. Position your players in their shape.
- Avoid telling players what to do. Players need to have the confidence to make their own decisions and think for themselves. You will produce more creative, intelligent footballers.
- ★ Luke Harris; Club Coach Coordinator: parent seminar https://www.youtube.com/watch?v=uxvDEToab0M



Coach's Duties - Handbook on the website



- Team training and/or match day coaching
- Stand opposite side to spectators with subs
- Player interchange
- Liaison with parents (coaching help)
- Conduct (players)
- NFSA and LFC position is that all players must play in all positions throughout the year, including goalkeeper.
- The result is not important. You are not coaching to win. The purpose of match day is for the players to execute what they practiced at training. They need to enjoy themselves and focus on playing good football!

3 Week Rotation Option

- Players Stay in Attack for three straight weeks
- Players Stay in Defence for three straight weeks
- Goalies change each week, one half in Goals other half in field

Weekly Rotation Option

- Players play one half in Attack
- Players play the other half in Defence
- Goalies change each week, one half in Goals other half in field

Go to the Volunteer Coaches page for more information and links to some amazing resources.

Question Time / Open Forum

Thank you and we hope you (& your team) enjoy the season

REMINDER: check the <u>LFC calendar</u> regularly and keep up-to-date via the Website Homepage NOTICE BOARD!

• First game: 6th/7th April

• Last game: 24/25th August

Don't forget to collect your team kitbag!

Meet and Greet Age Coordinators and other Managers
Ensure your AC has connected your Age Group managers via WhatsApp

Please send any pictures of your team throughout the season to comms@lindfieldfc.com.au for use on the website and social media. Please get approval from your team first. No names are ever used.

Appendix

U6 and U7



- Teams of 10 12 playing two games at the same time.
- Play is 4 v 4.
- No goalkeepers. Discourage standing on goal line.
- No penalty area.
- Duration 2 x 20 minutes halves
- Minimum 5 min half time break
- Ball size 3
- All matches played on Saturday mornings at Miniroos Centres
- Details <u>here</u>

U8 and U9



- Play is 7 v 7 (including goalkeeper)
- Position Formation is 1-3-3
- Duration 2 x 20 min halves
- Ball size 3
- All mixed matches on Saturday mornings, all girls matches on Sunday mornings
- Details <u>here</u>

U10 and U11

- Play is 9 v 9 (including goalkeeper)
 - Position Formation 1-3-2-3
 - Duration 2 x 25 min halves
 - Ball size 4
 - All mixed matches on Saturday mornings, all girls matches on Sunday mornings
 - Details <u>here</u>